

पंडित रविशंकर शुक्ल विश्वविद्यालय, रायपुर छत्तीसगढ़ भारत

Pt. Ravishankar Shukla University, Raipur Chhattisgarh, India Estd-1964 – recognized by UGC U/s 2(f) and 12 (B) NAAC "A" Grade

CRITERION-I

EVIDENCE(S), AS PER SOP

METRIC No. 1.4.1	Feedback processes of the institution may be classified as follows				
	A. Feedback collected, analysed, action taken and feedback hosted on				
the institutional website					
B. Feedback collected, analysed and action has been taken					
C. Feedback collected and analysed					
	D. Feedback collected				
	E. Feedback not collected				
Stakeholder feedback analysis report					
• Action taken report of the Institution on feedback report					

FEEDBACK CELL, PRSU

Report for the tenure 2016-21

The feedback on curriculum along with other aspects has been a routine practice of Internal Quality Assurance Cell (IQAC) since long. Exclusive feedback forms in Hindi and English have been designed for the said purpose (Please see Annexure – I a-c). Feedback about the course content have been acquired from students on the basis of depth of the course content ,extent of coverage of course, applicability / relevance to real life situations, learning value (in terms of knowledge, concepts, manual skills, analytical abilities and broadening perspectives),clarity and relevance of textual reading material and additional source material (online /library),extent of effort required by students, provision of sufficient time for feedback and overall rating. Besides, parameters like, knowledge base, communication skills ,sincerity , commitment ,interest generated ,ability to integrate course material with environment and other courses, accessibility of the teacher in and out of the class ,ability to design quizzes / tests / assignment / examination and projects to evaluate students understanding of the course etc are some of the parameters used to acquire feedback on faculty members. A few departments have also acquired feedback from other stakeholders, such as, alumni, retired teachers, supporting staff and parents.

Although, manual mode through feedback forms is the most common mode used in our university, however during the Covid-19 pandemic online modes through survey monkey and Google forms have also been used. All precautions were taken to acquire an unbiased feedback. Data generated were analyzed mostly through MS Excel and ATR generated individually by each department (Sample attached, Annexure –II a and b). Similarly Students Satisfaction Survey was randomly conducted online through Google forms.

Dr. Aditi Poddar, I/c Feedback Cell, PRSU

Pt. Ravishankar Shukla University, Raipur								
		Feedback	from	Alum	nni			
Name:				Gender:				
Age:				Occupatio	on:			
Departr	nent:			Year of st	udy:			
	Partic	ulars	Strongly Agree	Agree	Ne	utral	Disagree	Strongly disagree
1.		proud to be the student of vishankar Shukla University.						
2.		earning I had in the University ful in my career.						
3.		evelopments in the University ent years are laudable.						
4.	-	ew courses introduced meet morary requirements.						
5.		is involving alumni in ivities.						
6.	6. The alumni have a role to play in academically strengthening the University further.							
7.		lumni have a role to play in cially strengthening the rsity.						
8.	alumr	ation of department wise ni associations is a step in the direction.						
9.								
Sugges	tions f	or further improvement:						

	Pt. Ravishankar Shukla University, Raipur							
	Feedback from Support Staff							
Name & Designation					Ger	nder		
Secti	on/ SoS					erience completed	d years)	
S. No.	Particula	rs	Strongly Agree	Agree		Neutral	Disagree	Strongly disagree
1.		edures followed in the cy are effective.						
2.		k distribution is fair.						
3. 4.	The place	< load is reasonable. ement of the employees is as ob requirements.						
5.		ing programs organized at the Resource Development Center ul.						
6.	The pron are enco	notion policies of the University uraging						
7.		structure facilities are ng the work environment						
8.		loyees are having clear nding of their roles and bilities.						
9.	The supe are fine.	rior-subordinate relationships						
10.		inistration respects women es and treats them well.						
11.		loyees have the opportunity to te for process development.						
12.	The emp fairly.	loyee grievances are settled						
13.		ersity provides opportunities port to the Staff and their Family s.						
Sugg	gestions f	or further improvement:						

		Feedback fro	m Reti	ired	Te	eache	rs	
Nam	ne				Ge	ender/ Age		
Dep	artment				-	ear of Retire	ement	
5. No.	Particula	rs	Strongly Agree	Agree		Neutral	Disagree	Strongly disagree
1.		ement benefits settlement ollowed by the University is and fair.						
2.		ersity is taking the opinion and ons of retired employees.						
3.		ed employees are given due on and respect.						
4.	The court the Unive	ses newly offered in ersity have relevance cietal needs.						
5.		courses introduced during the ears have employment						
6.		ersity administration is taking s for promoting efficiency.						
7.	The examination system of the university is effective.							
8.		uation system is objective and						
9.	The place	ement activity is good.						
10.	-	ersity is undertaking quality						
11.	The receil are progr	nt changes in the University ressive.						
12.	The Univ	ersity provides opportunities ort to the Staff and their						
13.	designed	culum of the course is well and promotes learning ce of the students.						
14.		bility is given focus in the m design.						
15.		culum incorporates recent in the area.						
16.	The MoU enhance cooperat	ls entered by the university the scope for mutual ion with ns and Research Organizations						

		Pt. Ravishankar S	hukla L	Ini	versi	ity, Raij	our	
		Feedback	c from	P	Pare	nts		
Nam	е				Gende	er:		
Educ	ation				Age			
Nam	e of the				Occup	ation		
stude	ent				Occup			
S. No.	Particula	rs	Strongly Agree	A	gree	Neutral	Disagree	Strongly disagree
1.	Getting	admission in the University for	7.8.00					albugice
	•	is a matter of pride for me.						
2.	The adm	ission process in the University d accurate.						
3.	My ward base thro	is improving his knowledge bugh interaction with rs of the University.						
4.	The disci	pline in the University is good.						
5.	The atmo	osphere in the University is re for learning.						
6.	There is a behavior Universit							
7.	I have gr	eat respect to the Pt. kar Shukla University.						
8.	Pt. Ravis	hankar Shukla University is one						
9.		ersity information is accessible						
10.	The curri designed	culum of the course is well and promotes learning ce of the students.						
11.		bility is given focus in the m design.						
12.	The curri	culum incorporates recent in the area.						
13.	The sche	me introduced for the issue cates is helpful.						
14.	Dial your opportur universit	University is providing nities to interact with y Officers.						
15.	The Univ cooperat	ersity Employees are ive.						

16.	The changes introduced in the						
	University in recent years are						
	progressive.						
Suggestions for further improvement:							

	Pt. Ravishankar Shukla University, Raipur						
Na	Name of the Department:						
	Questionnaire – 1						
Co	urse/Program:						
Ser	nester:						
Ye	ar:						
1.	Depth of the co	rse content including project work, if any					
1.		Good 🗆 Satisfactory 🗖 Unsatisfactory					
2.	Extent of covera	age of course					
	□ Very good □	Good 🗖 Satisfactory 🗖 Unsatisfactory					
3.		elevance to real life situations					
	U Very good U	Good 🗖 Satisfactory 🗖 Unsatisfactory					
4.	Learning value	(in terms of knowledge, concepts, manual skills, analytical abilities					
-10	and broadening						
		Good 🗖 Satisfactory 🗖 Unsatisfactory					
		× ×					
5.	Clarity and rele	vance of textual reading material					
	□ Very good □	Good 🗖 Satisfactory 🗖 Unsatisfactory					
6.		ditional source material (Library)					
	□ Very good □	Good 🗖 Satisfactory 🗖 Unsatisfactory					
7.	Extent of effort	required by students					
7.		Good 🗆 Satisfactory 🗖 Unsatisfactory					
8.	Provision of suf	ficient time for feedback					
	□ Very good □	Good 🗖 Satisfactory 🗖 Unsatisfactory					
9.	Overall rating						
	\Box Very good \Box	Good 🗖 Satisfactory 🗖 Unsatisfactory					

	Pt. Ravishankar Shukla University, Raipur						
Na	Name of the Department:						
	<u>Questionnaire – 2</u>						
Stu	Ident Feedback on Teachers (Separate for each Teacher, Please give only for those						
	chers who have taught you in this semester)						
	me of the Teacher:						
Na	me of the Course Taught:						
1							
1.	Knowledge base of the teacher (as perceived by you)						
	□ Very good □ Good □ Satisfactory □ Unsatisfactory						
2.	Communication skills (in terms of articulation and comprehensibility)						
	□ Very good □ Good □ Satisfactory □ Unsatisfactory						
3.	Sincerity / Commitment of the teacher						
	Ursatisfactory Unsatisfactory						
4.	Interest generated by the teacher						
	□ Very good □ Good □ Satisfactory □ Unsatisfactory						
5.							
3.	Ability to integrate course material with environment / other issues, to						
	provide a broader perspective □ Very good □ Good □ Satisfactory □ Unsatisfactory						
6.	Ability to integrate content with other courses						
	□ Very good □ Good □ Satisfactory □ Unsatisfactory						
7.	Accessibility of the teacher in and out of the class (include availability of the						
	teacher to motivate further study and discussion outside class)						
	□ Very good □ Good □ Satisfactory □ Unsatisfactory						
•							
8.	Ability to design quizzes / tests / assignment / examination and projects to						
	evaluate students understanding of the course						
	□ Very good □ Good □ Satisfactory □ Unsatisfactory						
9.	Overall noting						
	Overall rating						
	□ Very good □ Good □ Satisfactory □ Unsatisfactory						

No	Pt. Ravishankar Shukla University, Raipur
118	me of the Department: Questionnaire – 3 (for final year students only)
Stu	dents' overall Evaluation of
	ogram and Teaching
	me of the Teacher
Co	urse/Program:
Ye	
1.	Your background for benefiting from the course was
	□ More than adequate □ Just adequate □ Inadequate □ Cannot say
2.	Was the course conceptually difficult to understand?
	Easy Manageable Difficult Very difficult
3.	Were you able to get the prescribed reading?
	□ Easily □ With difficulty □ Not at all □ With great difficulty
4.	How well did the teacher prepare for class?
	□ Thoroughly□ Satisfactorily □ Poorly □ Indifferently
5.	How helpful was the teacher in advising?
	□ Helpful □ Unhelpful □ Sometimes helpful □ Sometimes unhelpful
6.	Was the teacher?
	Courteous Rude Indifferent Strict
7.	Was there any opportunity for personal interaction with teacher?
	□ Yes □ To some external □ Nil □ Cannot say
8.	Was there any opportunity for small group work?
	\Box Yes \Box To some extent \Box Nil \Box cannot say
9.	Were outsider experts invited to address you?
	□ Yes□ Rarely□ None □ Frequently
10.	Did you visit industries, laboratories, banks and outside universities?
	□ Yes, frequently □ Some times □ No □ Yes, rarely

SOS IN -----

STUDENT FEEDBACK (session)

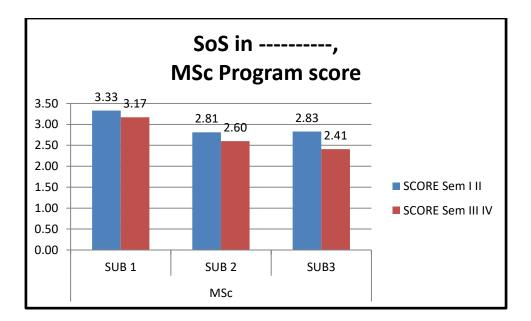
Abbreviations used

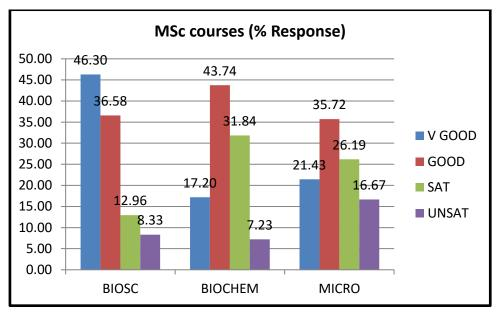
NAMES OF FACULTY					

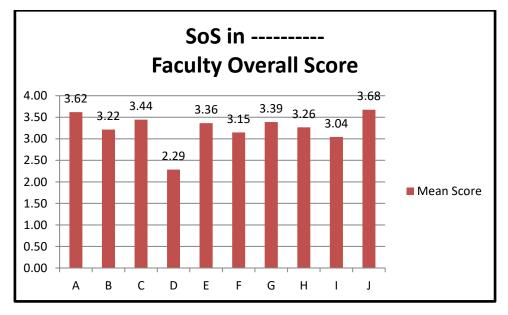
No. of students participating –

Total faculty members -

SCALE 1 (Course program and faculty)							
4	3	2		1			
Α	В	С			D		
Very good	Good	Satisfactory		Unsatisfactory			
SCALE 2 (Stake holders)							
4	3	2		1	0		
Α	В	С		D	Е		
Strongly Agree	Agree	Neutral	Dis	agree	Strongly		
					disagree		

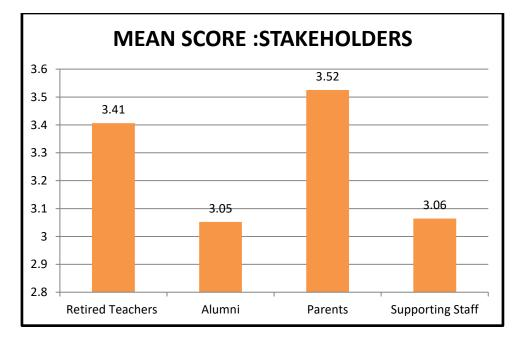






FACULTY	VGOOD	GOOD	SAT	UNSAT
А	66.67	27.78	5.56	0
В	54.63	33.33	9.26	2.78
С	71.3	18.52	10.19	0
D	21.3	25.93	28.7	24.07
E	65.74	25	6.48	2.78
F	55.56	31.48	10.19	2.78
G	70.37	25	4.63	0
Н	50.93	38.89	10.19	0
I	63.89	27.78	8.33	0
J	89.81	7.41	2.78	0
К	12.96	47.22	21.3	18.52
L	10.18	60.19	22.22	7.41
М	3.7	19.44	23.15	53.7
Ν	6.48	37.04	30.56	25.93

OVERALL PERCENT RESPONSE TO FACULTY



SUGGESTIONS GIVEN BY STUDENTS

ACTION TAKEN REPORT

The overall score given by students to the faculty was circulated among the faculty members with the request for improvement in teaching.

Signature I/c Student Feedback