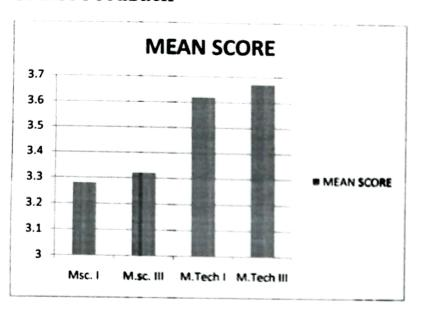
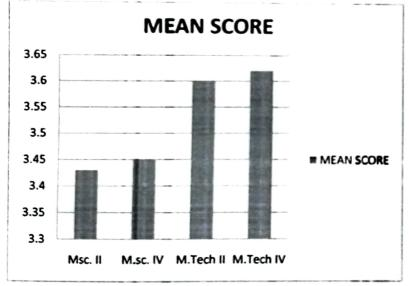
# Pt. Ravishankar Shukla University, Raipur (C.G.)

# STUDENT FEEDBACK FOR COURSE AND FACULTY(2017-2018)

### Course Feedback



SEMESTER	MEAN SCORE
Msc. I	3.28
M.sc. III	3.32
M.Tech I	3.62
M.Tech III	3.67



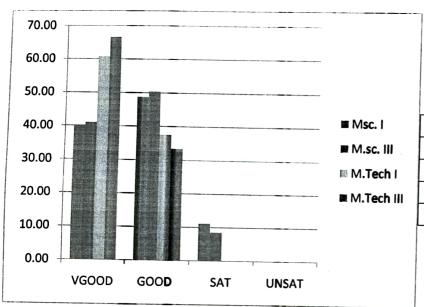
SEMESTER	MEAN SCORE
Msc. II	3.43
M.sc. IV	3.45
M.Tech II	3.6
M.Tech IV	3.62
M.Tech II	3.6

HEAD
HEAD
S.O.S. in Electronics & Photonics
Pt. Rayishankar Shukla University
RAIPUR (C.G.) 492 010

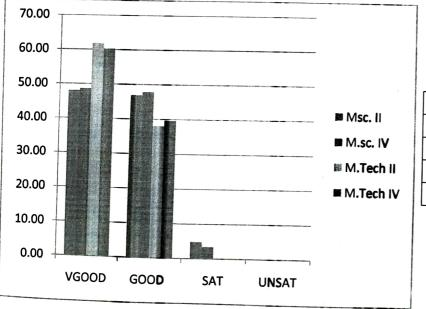
## Pt. Ravishankar Shukla University, Raipur (C.G.)

### STUDENT FEEDBACK FOR COURSE AND FACULTY(2017-2018)

## Percentage Response to Course



Semester	VGOOD	GOOD	SAT	UNSAT
Msc. I	40.12	48.76	11.11	0.00
M.sc. III	41.02	50.42	8.54	0.00
M.Tech I	60.68	37.60	0.00	0.00
M.Tech III	66.66	33.33	0.00	0.00



Semester	VGOOD	GOOD	SAT	UNSAT
Msc. II	48.14	46.91	4.93	0.00
M.sc. IV	48.71	47.86	3.41	0.00
M.Tech II	61.90	38.09	0.00	0.00
M.Tech IV	60.31	39.68	0.00	0.00

HEAD

HEAD

S.O.S. in Electronics & Photonics

S.O.S. in Electronics & Photonics

S.O.S. in Electronics & Photonics

Rayishankar Shukla University

Pt. Rayishankar Shukla University

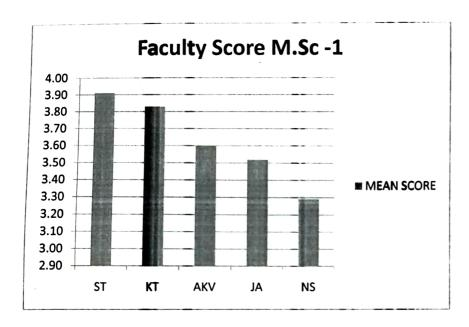
RAIPUR (C.G.) 492 010

RAIPUR (C.G.)

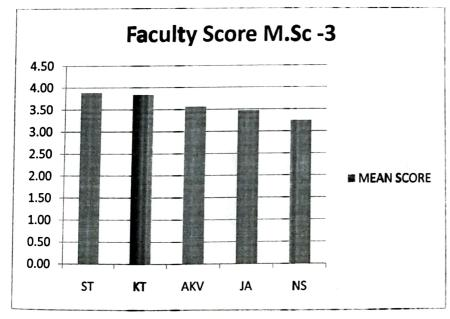
# Pt. Ravishankar Shukla University, Raipur (C.G.)

### STUDENT FEEDBACK FOR COURSE AND FACULTY (2017-2018)

## Faculty Feedback



FACULTY	MEAN SCORE
ST	3.91
КТ	3.83
AKV	3.60
JA	3.52
NS	3.29

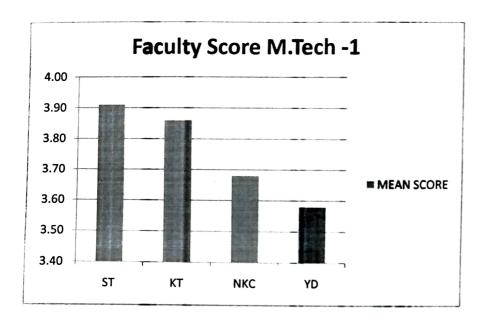


FACULTY	MEAN SCORE
ST	3.8 <b>9</b>
КТ	3.84
AKV	3.5 <b>6</b>
JA	3.47
NS	3.24

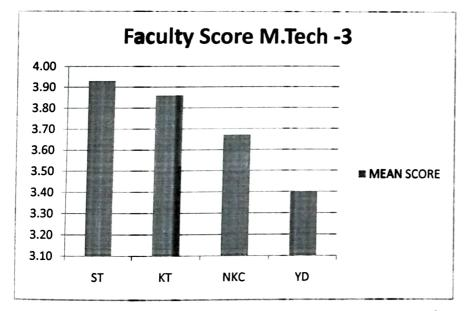
S.O.S. in Electronics & Photonics
S.O.S. in Electronics & University
Pt. Ravishankar Shukla University
Pt. RAIPUR (C.G.) 492 010

## Pt. Ravishankar Shukla University, Raipur (C.G.)

### STUDENT FEEDBACK FOR COURSE AND FACULTY (2017-2018)



FACULTY	MEAN SCORE
ST	3.91
КТ	3.86
NKC	3.68
YD	3.58

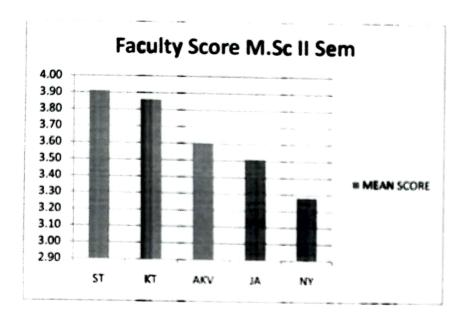


FACULTY	MEAN SCORE
ST	3.93
KT	3.86
NKC	3.67
YD	3.40

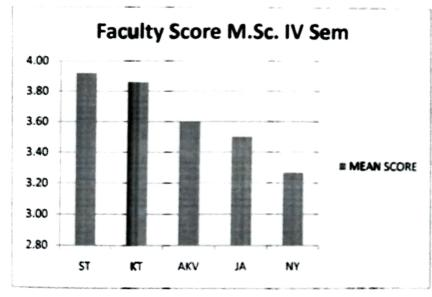
HEAD & Photonics S.O.S. in Electronics & University Pt. Rayishankar (C.G.) 492 010 Pt. RAIPUR (C.G.)

# Pt. Ravishankar Shukla University, Raipur (C.G.)

STUDENT FEEDBACK FOR COURSE AND FACULTY(2017-2018)



FACULTY	<b>MEAN SCORE</b>
ST	3.91
KT	3.86
AKV	3.60
JA	3.51
NY	3.28

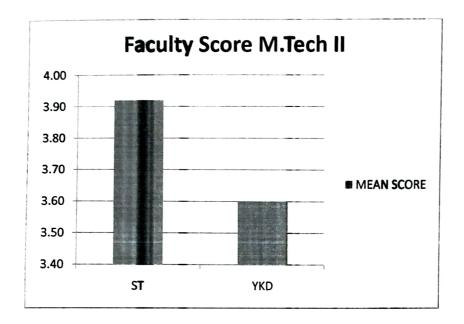


FACULTY	MEAN SCORE
ST	3.92
KT	3.86
AKV	3.60
JA	3.50
NY	3.27

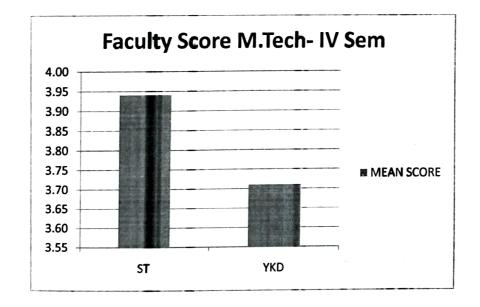
HEAD
HEAD
S O.S. in Electronics & Description
PL Ravishankar Shukla University
PL Ravishankar (C.G.) 492 010

## Pt. Ravishankar Shukla University, Raipur (C.G.)

### STUDENT FEEDBACK FOR COURSE AND FACULTY(2017-2018)



FACULTY	MEAN SCORE
ST	3.92
YKD	3.6



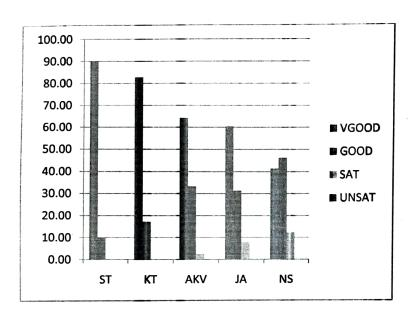
FACULTY	MEAN SCORE
ST	3.94
YKD	3.71

S.O.S. in Electronics & Photonics University Pt. Ravishankar (C.G.) 492 010 RAIPUR (C.G.)

# Pt. Ravishankar Shukla University, Raipur (C.G.)

## STUDENT FEEDBACK FOR COURSE AND FACULTY (2017-2018)

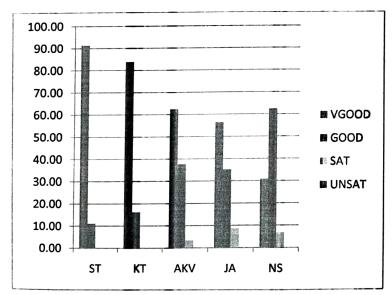
## Percentage Response to Faculty



### Percent response to faculty

### M.Sc. I Sem

FACULTY	VGOOD	GOOD	SAT	UNSAT	
ST	90.12	9.87	0.00	0.00	
KT	82.71	17.28	0.00	0.00	
AKV	64.19	33.33	2.46	0.00	
JA	60.49	31.48	8.02	0.00	
NS	41.35	46.29	12.34	0.00	



### Percent response to faculty

### M.Sc. III Sem

FACULTY	VGOOD	GOOD	SAT	UNSAT
ST	91.45	11.11	0.00	0.00
KT	83.76	16.23	0.00	0.00
AKV	62.39	37.60	3.41	0.00
JA	56.41	35.04	8.54	0.00
NS	30.76	62.39	6.83	0.00

HEAD & Photonics

HEAD & Photonics

S.O.S. in Electronics & University

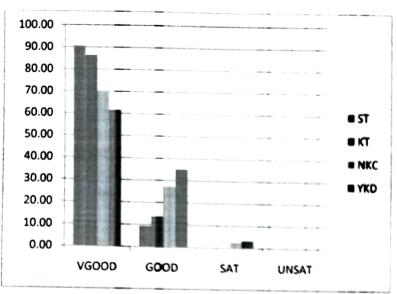
Pt. Ravishankar Shukla University

Pt. Ravishankar (C.G.) 492 0 10

RAIPUR (C.G.)

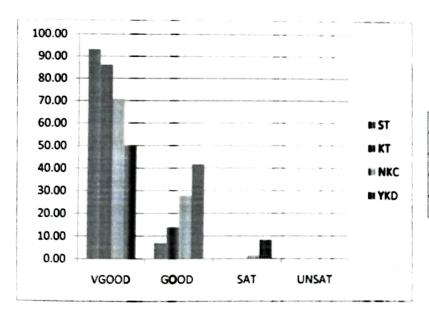
# Pt. Ravishankar Shukla University, Raipur (C.G.)

# STUDENT FEEDBACK FOR COURSE AND FACULTY(2017-2018)



# Percent response to faculty M.Tech. I Sem

<b>FACULTY</b>	VGOOD	GOOD	SAT	UNSAT
ST	90.59	9.40	0.00	0.00
KT	86.32	13.67	0.00	0.00
NKC	70.08	27.35	2.56	0.00
YKD	61.53	35.04	3.41	0.00



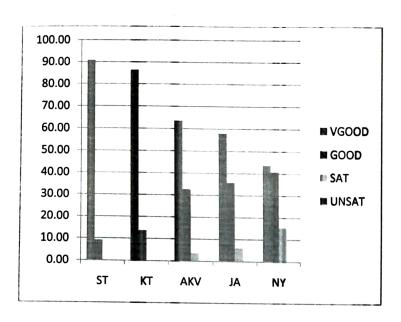
# Percent response to faculty M.Tech. III Sem

presentation of the control of the c					
FACULTY	VGOOD	GOOD	SAT	UNSA	
ST	93.05	6.94	0.00	0.00	
KT	86.11	13.88	0.00	0.00	
NKC	70.83	27.77	1.38	0.00	
YKD	50.00	41.66	8.33	0.00	



# Pt. Ravishankar Shukla University, Raipur (C.G.)

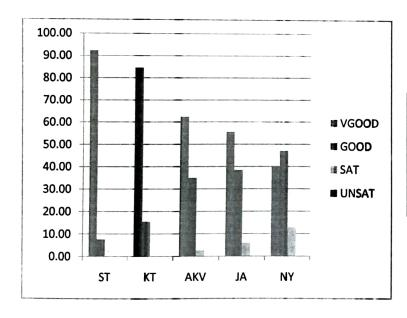
## STUDENT FEEDBACK FOR COURSE AND FACULTY(2017-2018)



### Percent response to faculty

### M.Sc. II Sem

<b>FACULTY</b>	VGOOD	GOOD	SAT	UNSAT
ST	90.74	9.25	0.00	0.00
KT	86.41	13.58	0.00	0.00
AKV	63.58	32.71	3.70	0.00
JA	58.02	35.80	6.17	0.00
NY	43.82	40.74	15.43	0.00



## Percent response to faculty

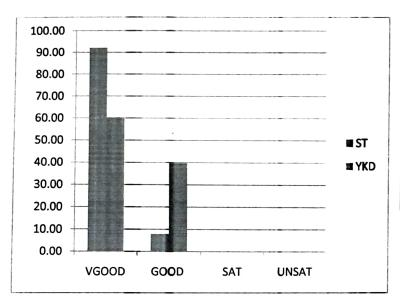
### M.Sc. IV Sem

	· C			
FACULTY	VGOOD	GOOD	SAT	UNSAT
ST	92.30	7.69	0.00	0.00
KT	84.61	15.38	0.00	0.00
AKV	62.39	35.04	2.56	0.00
JA	55.55	38.46	5.98	0.00
NY	40.17	47.00	12.82	0.00

HEAD & Photonics
S.O.S. in Electronics & University
Pt. Ravishankar Shukla University
Pt. RAIPUR (C.G.) 492 010

## Pt. Ravishankar Shukla University, Raipur (C.G.)

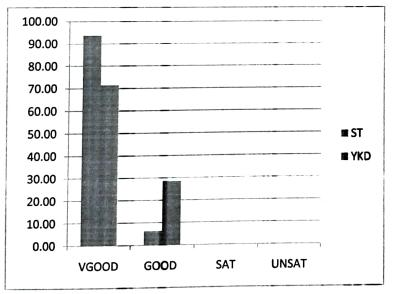
### STUDENT FEEDBACK FOR COURSE AND FACULTY (2017-2018)



## Percent response to faculty

### M.Tech II Sem

FACULTY	VGOOD	GOOD	SAT	UNSAT
ST	92.06	7.93	0.00	0.00
YKD	60.31	39.68	0.00	0.00



## Percent response to faculty

### M.Tech IV Sem

FACULTY	VGOOD	GOOD	SAT	UNSAT
ST	93.65	6.33	0.00	0.00
YKD	71.42	28.57	0.00	0.00

Cotheh

HEAD S.O.S. in Electronics & Photonics S.O.S. in Electronics & Photonics Shukla University Pt. Ravishankar Shukla University Pt. Ravishankar (C.G.) 492 010 RAIPUR (C.G.)

# School of Studies in Electronics & Photonics Pt. Ravishankar Shukla University, Raipur (C.G.)

# ACTION TAKEN REPORT ON FEEDBACK FROM STUDENTS OF M.SC. & M.TECH. (SESSION 2017-18)

Feedback form in prescribed format had been collected from students of M.Sc. & M.Tech. (Session 2017-18). Free and frank opinion of students on classroom teaching of individual teachers, the course content, laboratory experiments & overall atmosphere of the department, written in feedback form, were made open to all teacher form, were made open to all teacher form, were made open to all teacher form,

Staff members discussed the implications of the students' feedback and to strategize how to make students experience more pleasant and seamless. Student feedback has provided staff and faculty with meaningful information that initiates fruitful and insigntful conversations and results in significant actions to change programs, pedagogical approaches, and so forth. The actions that were taken as a result of feedback from this survey are summarized below.

• The general comment, received from majority of students regarding the classroom teaching skill of the entries department is good. There was query on use of modern teaching skilss.

#### Action Taken

In spite of good performance all the teachers have been advised it enhances their mode of teaching to the best capabilities. All the teacher are computer literate and use technology for class room teaching.

• Enhancement of internet facilities

Internet facility is accessible to student in computer laboratory which students use in their practical and other works. Student and other staff were training to use computers, internet sent e-mails etc through ASC of University.

• The students also made comments on the content of syllabi. Majority of students are satisfied with the syllabi, some felt that the course content is little lengthy.

#### Action Taken

The meeting of board of studies (BOS) in electronics is held every year and syllabi of all the theory paper are reviewed and the course content is revised. Changed if Necessary.

• Student gave feed back on networking internet facility of computer lab. According to them, it should be strengthened.

#### Action Taken

Internet facility of computer lab has been improved.

Majority Students Commented on lack of appropriate number of teaching faculty in the department. They felt that the posts should be filled as early as possible.

MEAD

MEAD

S.O.S. in Electronics & Photonics

S.O.S. in Electronics & Photonics

S.O.S. in Electronics & Photonics

Photonics & Photonics

University

Photonics & Photonics

Photonics & Photonics

Note: Photonics & Photonics

RAIPUR (C.G.) 492 010

RAIPUR (C.G.) 492 010

#### Action Taken

As per UGC Regulation all the vacant teaching position are in the process of advertisment by the University and to be filled very soon.

• Required for formation of Alumni associastion and meet.

#### Action Taken

Alumni meet will be organized and all the past students from last batches will be invited for the function. Students participating in the function and shared their experiences about the department, course and teachers, they also shared their experiences about their job. All this helped the student teachers to know more about the profession and also united all the students in one bond. Alumni association was formed and it also gets registered.

HEAD Photonics
HEAD Photonics
S.O.S. in Electronics & University
S.O.S. in Electronics & Photonics
S.O.S. in Electronics & Photonics & Photonics
S.O.S. in Electronics & Photonics & Photo